

## Know Before You Go

Get ready to travel to Palau.







#### Contact Us

address: Solitude Gaia phone: +65 8243 4548 emailus@solitude-liveaboards.com



### Climate

Palau is the 'Land of Rainbows' with a ropical Climate with an annual mean temperature of 27°C (82°F). Rain is frequent between the months of June to October. Periodic rain flashes do occur.



#### Water Temperature

Ocean temperatures in the Palau range rom 26°C to 29°C (81°F - 84°F).



#### **Time Zone**

Time Zone: GMT +9



#### Language

The official language is Palauan and English in the Palau.

## Palau with Solitude Gaia

We appreciate that you have selected Solitude World for your getaway, and we trust that this pre-departure guide will assist you in preparing for your vacation with us.

## Pre-Departure Information



We've provided travel options to Palau on our website. Here, we would like to offer some helpful tips to make your journey smoother, particularly if you will be transiting through Manila.

#### **Destination Location**

Roman Tmetuchl International Airport aka Palau International

Form A, Registration Form and General

#### **Dive Insurance**

This is compulsory for those that will be diving with us. If you have not already provided your details, please do so on arrival. You will need the following: the name of your insurer, the policy number, the emergency contact number and also any disclosed medical conditions you may have.

We also need your own personal emergency contact person back home - a friend or family member and their contact details.

#### VISA

When filling out the Palau Immigration arrival form, provide 'Solitude Gaia' as your Palau address and the contact number 779 5982.

#### Palau Entry Form

#### https://palautravel.pw/

#### Form submissions **must be within**

72 hours or less prior to your arrival time in the Republic of Palau. Your responses must be in English. Only ONE form is required per family or single traveler. Once you fill in the form, you will receive a unique QR code to your email. Each traveler must present a copy of their completed Palau Entry Form or Unique QR Code upon arrival at the Palau International Airport.

For more information, please email us or contact travelers@ palauhealth.org

#### Palau Immigration Requirements

When travelling to Palau, visitors may be required to provide the following during check-in or at the port of entry:

#### Sufficient Funds

Visitors may need to provide evidence that they can financially support themselves during their stay. Proof of \$200 USD in cash per person per week of stay is required (e.g., \$600 USD for a three-week stay). Credit or debit cards are not accepted. Ensure you have the necessary cash to avoid delays.

#### Proof of Accommodation

Travellers must present accommodation documentation, such as hotel vouchers or booking confirmations.

Failure to meet these requirements may result in delays or denied boarding. These policies are set by Palau's immigration authorities, not the airlines. For clarification, contact us or Palau's Bureau of Immigration.

#### Drones / AUVs / ROUVs

Any person or persons who plan or want to operate Drone/UAS or take to the air any airborne object shall make a written request to Palau National Aviation Administration for an authorization or permit to operate or use Drone/UAS within Palau's Navigable Airspace.

#### Drone Registration link

#### Know Before You Fly link

#### **Currency Exchange**

We regret to inform you that we do not offer currency exchange services or accept foreign currency as payment at our liveaboard. We only accept payment in USD cash or major credit cards such as Visa and Mastercard.

For your convenience, currency exchange services are available at international airports, or you can utilise local ATMs with your debit/credit card to withdraw USD cash on your way to the ship.



Airport.

#### Solitude Compulsory Forms

Liability Release Form. Please read, complete and send to us, prior to your departure.



### Currency

The currency is USD. Credit cards are widely accepted in Palau (except AMEX and Diners). Solitude Gaia accepts Visa and Master cards only, a facility fee will be applied. Please inform us at least one night before disembarkation.



### Wifi

Guests are welcome to pre-purchase data packages to stay connected throughout their journey. Our Reservations team or Cruise Director will provide the latest available packages and pricing options for your convenience.



### Electricity

On board, Solitude Gaia uses universal sockets compatible with EU, USA, AUS, UK, CN, etc. On land, the electrical system on land is identical to that of the USA, (single phase 60 cycles, 115/230 volts AC).



Palau has no general import tax. Duty-free allowances include one pack of cigarettes 2 litres of alcohol, and goods up to \$400. E-cigarettes are banned—surrender them to avoid fines. Declare cash over \$10,000.. For more details, please visit pristineparadisepalau.com/customs

## Manila Airport Transit



#### We will be seeing you very soon!

#### Location

Ninoy Aquino International Airport Manila (NAIA).

#### NAIA REFURBISHMENT UPGRADE

As of April 2023, NAIA is currently undergoing renovations that could affect the suggestions we provide. We recommend reviewing the following links for more information on the refurbishment, as it may impact your arrival and departure from NAIA.

#### MANILA INTERNATIONAL AIRPORT AU-**THORITY**

#### TERMINAL REASSIGNMENTS

#### Customs

If customs wants to impose an importation tax for items you're bringing to Palau, explain that you're only transiting and show your outbound ticket. If they make it difficult, suggest leaving the item with them to collect later.

#### Transiting

If transiting through Manila to reach Palau, it is recommended to choose an airline arriving at Terminal 1 due to poor terminal connectivity at Ninoy Aquino International Airport. Allow 3-4 hours for transit from Terminal 2 or 3 due to heavy traffic. Luggage must be collected and rechecked even for transit.

#### Getting to Terminal 1

To get to Terminal 1, there are two options:

Recommended - Take the free Terminal Transfer Service (Bus). Look for the sign or ask for directions to the bus stop. The bus service is not very frequent (roughly at 30-minute intervals) and has limited space. Queue early to avoid missing it. Confirm with the bus driver or warden that you are boarding the correct bus.

Take a metered yellow taxi from the accredited counter. Inform the staff that you need to go to Terminal 1. Terminal 3 is the farthest, and the journey can take 60-90 minutes due to traffic. Terminal 2 is the closest, but travel time can still be 30-60 minutes. The metered fare may vary depending on traffic and terminal, but it should not exceed 350 PHP. Make sure the meter is on. If traveling in a group, prepare to share a taxi and fit only two people with luggage.

#### Already at Terminal 1

If you arrive at Terminal 1:

#### Allow 2 hours transit time.

Notify the transfer desk for assistance in collecting luggage and checking in for your Palau flight without going through immigration/customs.

If you're not eligible for this assistance, you'll have to clear immigration (write "transit" on your form), collect your baggage, go through customs, proceed to the top floor departure hall, and complete the regular check-in process.

# Checking in at NAIA



DON'T FORGET

#### **Compulsory Forms**

are not restricted.

complete and send to us.

#### **Dive Insurance**

This is compulsory for those that will be diving with us. If you have not already provided your details, please do so on arrival. You will need the following: the name of your insurer, the policy number, the emergency contact number and also any disclosed medical conditions you may have. We also need details of your own personal emergency contact person back home.

#### Palau Entry Form

https://palautravel.pw/ Form submissions must be within 72 hours or less prior to your arrival.



### **NAIA** Terminal 1

Prepare your outbound tickets from Palau as they may be asked for during check-in procedures.

It's recommended to arrive at the check-in counter early, as queues can start forming up to 45 minutes before the scheduled opening time, which is the same for other airlines in Terminal 1. Arriving early for check-in allows you to relax in the departure concourse with a drink instead of waiting in a long line, making it a rewarding experience.

Note that there are no rest rooms in the departure check-in hall, but there are two outside that require re-entry via security checks.

United Airlines has a strict weight limit of 50lbs/23kg per bag, and their hand luggage policy is more generous. Ensure you review United Airlines' policies and have a printed copy to show proof that your items

Airport security in Manila may make things difficult, so be aware of the liquids, aerosols, and battery restrictions. Check in duty-free liquids with your luggage and purchase any liquid items in Manila's duty-free shops while waiting for your flight to Palau.

Do go to the boarding gate slightly ahead of the boarding time printed on your boarding pass. There is an additional security check done before you enter the boarding gate's waiting room.

Form A, Registration Form and General Liability Release Form. Please

# Arriving in Koror

### Welcome!

#### Location

Koror, Palau

#### **Airport Transfers**

If you arrive before the scheduled embarkation day or have other holiday plans, you have the option to arrange transfers through our reservations staff with a third party, at your own cost. Alternatively, you may choose to make these arrangements independently.

If you are staying in Koror or Malakal hotels, our crew will coordinate with your hotel front desk to provide you with the pick-up time. For those already exploring the area, we aim to meet around 18:00.

#### **Airport Meeting Point**

Depending on your flight arrival time, our staff will either meet and collect you from the airport or your hotel.

After collecting your luggage and exiting the passenger area into the public area, one of our staff will be waiting to greet you. Please look for the SOLITUDE LIVEABOARDS paging board held by a crew member (we do not employ third-party representatives).

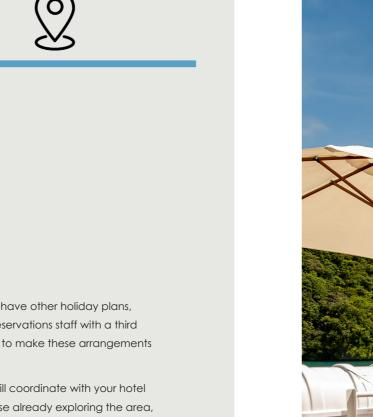
If you are unable to locate our crew, kindly contact our Cruise Director (CD) and/or Assistant CD.

Cruise Director:	Vincenzo Sardellitti	(+680) 770-3593
Assistant. CD:	Jara Campoy	(+680) 770-0259

#### Friendly Reminder

We do not offer currency exchange services or accept foreign currency as payment at our liveaboard. We only accept payment in USD cash or major credit cards such as Visa and Mastercard.

For your convenience, currency exchange services are available at international airports, or you can utilize local ATMs with your debit/credit card to withdraw USD on your way to the ship.









#### Paging Board

To help identify our friendly airport transfer staff, please look for the SOLITUDE LIVEABOARDS paging board with your name.

### Embarkation



#### www.solitude.world

# Safety

Ensuring safety has been our top priority at Solitude World since the beginning. We recognise the importance of having well-trained crew and being well-equipped to handle any situation, especially given the remote areas we operate in.

## **Our Top Priority**

SAFETY is Solitude's top priority, we take every precaution to ensure the safety of our guests and crew. As we operate in remote areas we ensure that we are well-equipped to handle any emergency scenario.

During your stay onboard we provide our guests with a complimentary Nautilus Marine Rescue GPS to provide that peace of mind when out diving in the remote parts of Palau and the Philippines.

Our Features & Global Maritime Distress and Safety System (GMDSS) equipped with:

- Emergency Position-Indicating Radio Beacon (EPIRB)
- Life Rafts
- Emergency Survival Packs ٠
- Semi-Automated Fire Suppression Sprinkler System •
- VHF/SB Radios
- Garmin inReach mini II with 2 way satellite text messaging • and SOS distress
- Inmarsat-C
- Starlink Internet ٠
- Local Navigation Maps with Furuno GPS Chart Plotter ٠
- ٠ Radar (Long/Short)
- Weather Plotter ٠
- Depth Sounder ٠
- 63,086L Water Storage with On-board Water-Makers capable of producing 280L of fresh water per hour.



#### Safe Diving

We understand that your time and investment in a holiday are valuable, and we aim to provide you with as many dives as possible while ensuring your safety.

In order to prioritize safety, it is important to make sure you maintain proper rest and hydration during your diving adventure.

We recognise that although you have learned about safety during your scuba course/s, the excitement and anticipation of a diving holiday can sometimes cause us to neglect our own readiness for a dive.

Our crew's safety is also important, so we limit the number of dives to four per day, including a night dive, to mininise fatigue and reduce the risk of accidents.

Itineraries are subject to change due to weather and logistics, but our cruise directors will keep you informed.

## What to Know

Please note that your chosen package excludes certain expenses like Equipment Rentals, Satellite Communications, EANitrox, Alcohol, Laundry Service, Marine Park Fees, and Local district administration permits. Some fees collected at **check-in** and the rest at **check-out.** 

During check-in, you will be

Park Fees and permits, while

other incidental expenses will

be charged at check-out. The

you need to pay on board for

1. State Cabin/Room Tax of

following is a list of expenses that

your trip in Palau as of May 2022:

USD10 per night (i.e. 8D7N

= USD70, 11D10N = USD100).

board at welcome briefing.

per person (ages 6+), valid

for 5 days. Two permits are

needed for 8D7N or 11D10N

USD50 per person (ages 6+),

valid for 5 days. Two permits

are needed for 8D7N or

11D10N trips = USD100

2. Peleliu Diving permit, USD60

Payment will be collected on

required to pay for Marine



#### Your Cabin

#### **Amenities**

In-room amenities consist of air-conditionina, a wardrobe, an electronic in-room safe, an ensuite bathroom with a toilet and shower, a hair dryer with shower amenities.

Daily cabin cleaning is provided, while sheets, bath and face towels are changed every three days of use. Nevertheless, you may request a change at any time if needed.

You can find more about your cabin type here.

#### **Check-Out**

Fuel Surcharge, Laundry, Bar, Satellite Usage fees, EANitrox and other incidentals will be paid at check out.



Mode of Payment is in USD cash or Credit Card Visa/Master Card only. There is an applicable facility fee charae.

## **Required On Board Payments**

- 4. Rock Island and Milky Way Permit = USD100, only if you would like to go on this tour.
- 5. Palau Departure Airport Tax is now included in your airfares.
- 6. Angaur Island Diving permit, USD35 per person for 10 days or more nights of cruising.
- 7. Fuel Surcharge USD30 per night per person i.e. 8D7N itinerary: USD30 per night per person x 7N = USD210 per person.

You can use an existing permit if it is still valid until the end of your itinerary. Please note that all permits and taxes should be paid during the welcome briefing on board and are subject to change. However, the most up-to-date information will be provided within a month before the cruise embarkation.

#### Incidentals

trips = USD120

3. Koror diving permits cost

#### **Special Diets**

Kindly inform us in advance of any special dietary requirements you may have. This is essential for us to accommodate your needs, as sourcing certain items

can be challenging at different times of the year. If you have a medical dietary condition, please consider bringing your preferred alternative products, such as gluten-free pasta or soy milk.

# On Board

We extend a heartfelt welcome to you and hope that your stay with us will be both pleasant and comfortable. Our staff is committed to ensuring your satisfaction, so please don't hesitate to inform us of any ways we can improve your comfort during your stay.

#### The Bar

Our bar offers a carefully curated and limited selection of wines, cocktails, spirits, and beers.

#### BYOB

Guests are welcome to bring alcoholic beverages on board, especially those within the duty-free allowance from international travel. These may be enjoyed alongside the complimentary non-alcoholic drinks available during your stay.

If you'd like your preferred beverages stocked in advance (subject to availability and possible charges), let us know before your trip. Locally purchased alcohol should be limited to 1 litre and not duplicate what's available for sale onboard.

Our beverage prices are kept fair for your convenience—because with all your dive gear, we know you've already got enough to carry.

#### Laundry Services

Laundry service is available. You will find a laundry bag with an items list and fees in your room.



### Onboard, there is a diverse range of mutlimedia content, books, and board games to keep you

Entertainment

#### Mobile SIM

Pre-paid SIM cards, including Globe, are available for purchase in person in Koror. You will need to register your particulars on purchase. The salespeople can assist with package setup. Currently, to the best of our knowledge, international roaming is only supported in Palau for Philippines, China, USA and Taiwan.

#### Phone Calls, SMS and Emails

When in Palau, if you need to locate our crew or contact the vessel, please reach out to:

Cruise Director (CD): Vincenzo Sardellitti (+680) 770-3593 Assistant. CD:

Jara Campoy (+680) 770-0259

#### Wifi Tips

To optimise your experience with our Starlink Internet service and manage data effectively, we highly recommend adjusting your device settings. Our crew is available to assist with these adjustments.

To make the most of the satellite connection, we suggest keeping messages concise and using

## We wish you a delightful and enjoyable stay with us.

entertained during your down time.

abbreviations where possible to minimise data usage. Additionally, please disable automatic updates and syncing on your devices to conserve data. Setting the onboard Wi-Fi SSID as "metered" will signal your device to limit data usage.

Please note that Solitude Gaia is not liable for any outcomes related to the use or non-use of satellite communications, including hardware issues. As connectivity depends on a third-party provider (Starlink) and can be affected by weather, Solitude Gaia, her crew, and management are not responsible for any resulting inconveniences, losses, or service disruptions.

#### Social Media

We encourage you to share your encounters with the fascinating ocean life you'll undoubtedly encounter, as well as your enjoyable experiences with us. Feel free to tag, follow, like and share us on social media platforms:

#### Instagram:

@Solitude.Gaia @solitude.world Facebook: @Solitude.Gaia

@solitudeliveaboardsandresorts

# Scuba Diving

Please note that your chosen package excludes certain expenses like Equipment Rentals, Satellite Communications, EANitrox, Alcohol, Laundry Service, Marine Park Fees, and Local district administration permits. Some fees collected at **check-in** and the rest at **check-out**.



### **Digital Studio**

#### Amenities

- 2 VERY Large Rinse Tanks and Towels just for Cameras
- Pressurised Air for Drying
- Camera Setup Bench on
   Dive Deck
- Digital/Camera Studio: 2
   PC Desktop stations available for guest use
- Universal Power Socket. Studio Power Type: 200V-220V/50Hz
- Surge Protection and UPS Sockets, only in Digital Studio
- Electrical Plug Adapters and Extensions available

## Dive Days

Solitude Gaia cruises the oceans of Palau during the dry season from October/November till the end of March.

The diving schedule is confirmed daily the night before. Solo diving is not allowed. The dive duration is set to 60 minutes with surface intervals conducted back at the ship.

Water temperatures range between 26°C and 28°C (78° to 82° Fahrenheit), but may drop slightly from November to February.

### Dive Centre

EANitrox prices are as follows: USD\$8 per dive, USD\$140 for a 1 7-night trip, or USD\$200 for a 10-night trip (maximum of 4 dives Yes per day). 100 cu.ft. / 15L cylinders - additional charge USD10 per cylin-2 Yes\* der per diving day (pcpdd) Side mount support - additional 12L/80cu.ft. cylinder and twin 3 tank 12L/80cu.ft. available. Air USD10, EANitrox USD28 pcpdd. Yes\* Whole trip use: 10% discount applies 4 DIN valves with option of Yoke (A-clamp) Yes Rebreather diving costs only USD0.06 per litre\* for oxygen filling. Dive profiles must consider other guests' comfort and safety. Complete support, including Twin Tank configurations, 5 Yes is available for full charters. Helium, if required, may be costly. Full charter profiles are not limited to standard recreational limits. Rental gear available Yes\* 6 7 Private Guide Service is available for USD150 pdd. Yes\*

\* Subject to availability/change

It is suggested to wear a full-

if planning multiple dives.

length 3mm wetsuit, or a 5mm suit

For your peace of mind we do

provide a complimentary Nautlius

Marine Rescue GPS. Please Note,

that if you use the Nautilus Rescue

Device, you are responsible for

replacing it if lost or damaged.



# YES%

Enriched Air Nitrox is exclusively offered to certified divers. Our proficient dive team will determine the blend, approximately between 28-32%, considering the MOD, dive site, its profile, and target species, ensuring the best opportunity for a safe and optimised diving experience.

## **Dive Shop**

On-board, you can purchase Surface Marker Buoy (OPV, SOLAS Reflector), Nautilus Lifeline GPS/VHF Radio (with Pouch), Spools, Dive Pointers, Drift Hooks, o-rings, Hoses, and other common replaceable spares. We recommend placing an advance order, as quantities are limited.

Prior to diving, it is mandatory to present proof of certification and dive insurance.


### Disembarkation

The disembarkation day marks the end of our trip, and it's always bittersweet to say goodbye to our new friends. Even though this is a NO DIVE DAY, we strive to make this last day a memorable and enjoyable experience for everyone.

Disembarkation is scheduled for 17:00, and we will arrange transfer services to the airport or your next accommodation.

On the day of disembarkation, a hearty breakfast will be provided, and you can choose to participate in the complimentary tour/s to Jellyfish Lake, Milky Way or Rock Islands by speed boat (entry permit fee not included).

Upon returning to Solitude Gaia, you will receive a briefing on your bill and payment options during the check-out process. We accept cash in USD or credit card payments (please inform us in advance if you plan to use a credit card, and note that a facility fee applies). Late check-out until 23:59 is subject to availability and an additional charge, which covers dinner as well. For the current rate, please inquire with us.

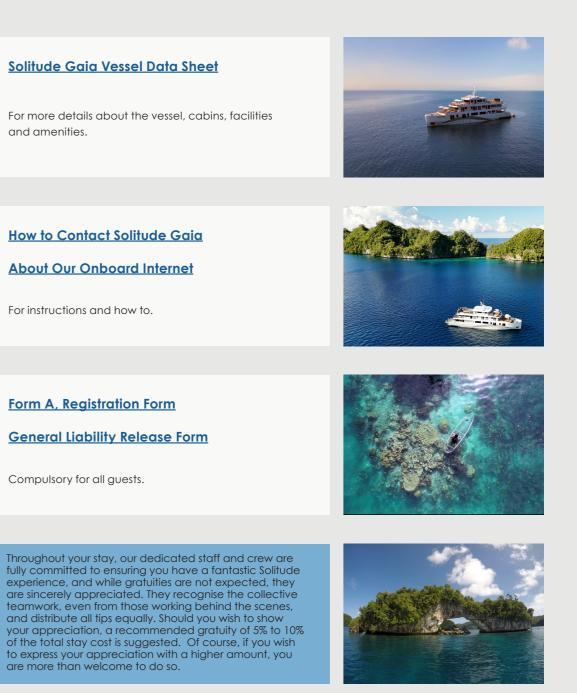


## More Information

whatsapp: +65 8243 4548 emailus@solitude-liveaboards.com

Vessel Data Sheet	Solitude Gaia Vessel Data Sheet For more details about the vessel, cabins, facil and amenities.
Reference Sheets	How to Contact Solitude Gaia About Our Onboard Internet For instructions and how to.
Compulsory Forms	Form A, Registration Form General Liability Release Form Compulsory for all guests.
ity / Tips	Throughout your stay, our dedicated staff and a fully committed to ensuring you have a fantastic experience, and while gratuities are not expect are sincerely appreciated. They recognise the a teamwork, even from those working behind the and distribute all tips equally. Should you wish to

are more than welcome to do so.



**d** Solitude Gaia 1

Palau

 Telephone:
 +65 8243 4548

 emailus@solitude-liveaboards.com

www.solitude.world